


Fiscal Budget 2015/2016



OPERATING REVENUE SOURCES

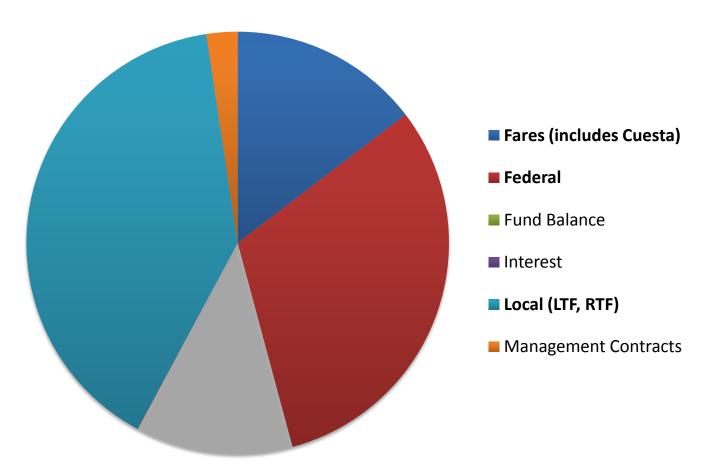
Fares-Includes Cuesta \$1,229,370 Interpretation | Interpr

Fund Balance \$1,011,792

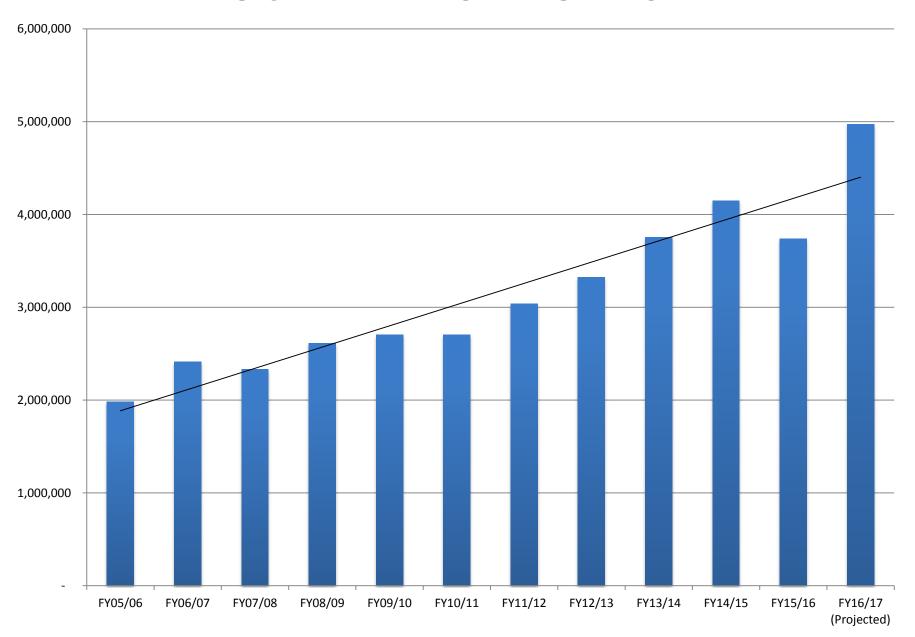
Interest \$3,000

Local-LTF RTF \$3,343,759

Management Contracts \$200,050



LOCAL TRANSIT FUNDS



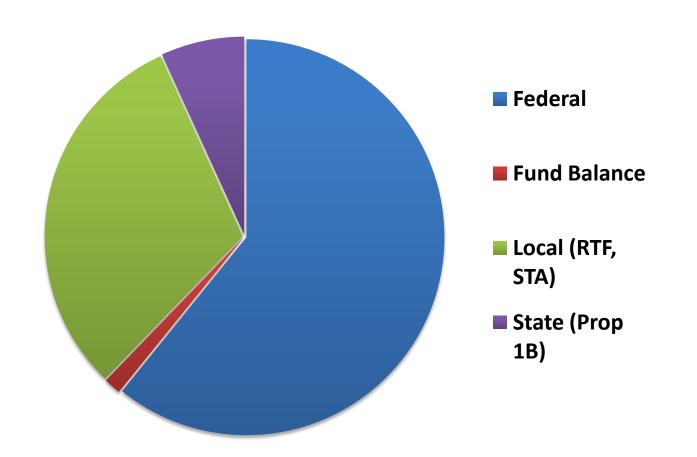
CAPITAL REVENUE SOURCES

Federal: \$1,553,000

Fund Balance: \$35,726

Local RTF STA: \$790,804

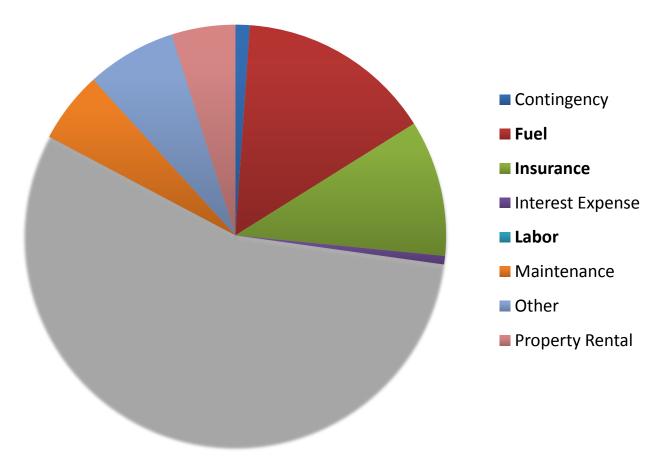
Local-LTF RTF: \$173,970



ADMINISTRATION & SERVICE DELIVERY

Contingency	\$110,000
<u>Fuel</u>	\$1,502,000
Insurance	\$1,047,000
Interest Expense	\$64,500

Labor	\$5,559,210
Maintenance	\$547,710
Other	\$689,840
Property Rental	\$489,360



VEHICLE CAPITAL EXPENDITURES BY SERVICE TYPE

